

GOVERNMENT OF KARNATAKA

DEPARTMENT OF HEALTH & FAMILY WELFARE

COVID-19

MEDIA BULLETIN

DATE: 17.01.2023

The first case of Corona Virus infection, which has caused a pandemic resulting in catastrophic health implications and human miseries throughout the globe, was detected in state on 08.03.2020. It was a case of international traveler returning to Bengaluru Urban.

A robust surveillance system with elaborate contingency plan is in place for limiting the spread of the disease.

In the fight against COVID-19 pandemic an effective intervention in the form of COVID vaccination has been implemented in Karnataka since January 16th 2021 as per Government of India operational guidelines.

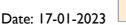
The state is addressing the ongoing challenge of COVID 19 through the 5 pillars of Management i.e., "Test- Track- Treat- Vaccinate and Adherence to COVID Appropriate Behaviour".

1	Today's Discharges	36
2	Total Discharges	4032141
3	Today's Tests Conducted	7716
4	Total Tests Conducted	69890655
5	New Cases Reported Today (16.01.2023, 00:00 to 23:59)	17
6	Total Active Cases	103
7	Today's Deaths Reported	1
8	Total Covid Deaths	40267
9	Total Positive Cases	4072553
10	Positivity Rate for the day (16.01.2023, 00:00 to 23:59)	0.22%
11	Weekly Total Positivity Rate [#]	0.35%
12	Case Fatality Rate (CFR) for the day (16.01.2023, 00:00 to 23:59)	5.88%
13	Weekly Case Fatality Rate [#]	0.84%

From 11-01-2023 to 17-01-2023

		CUMULATIVE							
SI. No	Intl Airport	No of Intl flights			Result Recived	Positive Reports	Positive (Jan - 2023)	Positive since 2020	
1	Bengaluru	29	5233	124	142	0	11	3609	
2	Managaluru	5	698	15	0	0	0	678	

	Particulars	Cumulative
Α	Total Passengers screened at Air ports	2223080
В	Total Passengers tested at Airports	69689











Source: Cowin	l Portal district wise	report		
	Day 731 (till 3:30 PM)	Cumulative (16.01.2021 to 17.01.2023)		
Achievement of HCW 1st dose	1	766607		
Achievement of HCW 2nd dose	6	766919		
Achievement of HCW Precaution Dose	71	534752		
Achievement of FLW 1st dose	0	946347		
Achievement of FLW 2nd dose	18	949316		
Achievement of FLW Precaution Dose	123	599954		
Achievement of 12-14 years 1st dose	3	2324953		
Achievement of 12-14 years 2nd dose	1	2150224		
Achievement of 15-17 years 1st dose	15	2815685		
Achievement of 15-17 years 2nd dose	244	2715899		
Achievement of 18-44 years 1st dose	171	29388738		
Achievement of 18-44 years 2nd dose	962	29539089		
Achievement of 44-59yrs 1st dose	20	11599733		
Achievement of 44-59yrs 2nd dose	128	11769532		
Achievement of above 60 years 1st dose	22	7320738		
Achievement of above 60 years 2nd dose	37	7447236		
Achievement of 18+ years Precaution Dose	13056	5953730		
Achievement of 60+ years Precaution Dose	713	3618104		
Achievement of > 45 years 1st dose	42	18920471		
Achievement of > 45 years 2nd dose	165	19216768		
Total 1st dose administered	232	55162801		
Total 2nd dose administered	1396	55338215		
Total Precaution Doses administered	13963	10706540		
Total Achievement	15591	121207556		
Severe AEFIs	0	2		
Serious AEFIs	0	23		

LABORATORY DATA

Test done details -16-01-2023										
Date	Rapid Antigen Detection Test	RT PCR & Other methods	Total Test							
Today	4243	3473	7716							
Cumulative Total (For 2023 till today)	55229	104878	160107							
Cumulative Total (For 2022)	3165442	9977684	13143126							
Cumulative Total (For year 2021)	6954678	35436679	42391357							
Cumulative Total (for year 2020)	3726803	10469262	14196065							

13902152

	G	enome Se	quencing C	OVID -19	Variants id	lentified	till date.			
SI.		March 20	21- Dec-2021	Jan-2022	2- Oct-2022	Nove & [December -2022	Grand Total		
No.	VoC/VoI	VOC reported	% contribution	VOC reported	% contributio	VOC reported	% contribution	VOC reported	% contribution	
1	Alpha	156	3.50%	-	-	-		156	0.80%	
2	Beta	8	0.20%	-	-	-		8	0.04%	
3	Delta & its Sublineages	4027	90.70%	599	4.20%	0	0.00%	4626	23.94%	
4	Others (ETA/kappa/ pango)	184	4.10%	683	4.80%	278	37.30%	1145	5.92%	
5	Omicron of Which	66	1.50%	12852	90.90%	467	62.60%	13385	69.28%	
5a	BA 1.1.529	62	93.90.%	1808	14.00%	1	0.21%	1871	13.97%	
5b	BA1	4	6.10%	132	1.00%	0	0.00%	136	1.00%	
5c	BA2	-		9681	75.30%	223	47.70%	9904	73.90%	
5d	BA3	-	-	19	0.14%	0	0.00%	19	0.14%	
5e	BA4	-	-	102	0.79%	0	0.00%	102	0.76%	
5F	BA5	-	-	1110	8.60%	22	4.71%	1132	8.45%	
	(i) XBB					221	47.30%	221	1.65%	
	Total	4441		14134		745		19320		

^{*}Data received from SSU.

Cumulative Total

(Tilldate)







55988503



69890655

Programmatic Updates

Mental Health Counselling Data (held on 16.01.2023)

No of patients counselled	Cumulative No of patients counselled
31	2807463

1	Karnataka has operationalised State Control Room & District Control Room for real time monitoring, address COWIN portal issues, AEFI queries and media scanning.										
02	"Corona Watch" Mobile AP-P- can be downloaded from https://covid19.karnataka.gov. in In this app you can see										
	the spots visited by Positive Patients up to 14 days Prior to testing Positive. Also, it shows the nearest First										
	Respondent Hospitals and Helpline numbers.										
03	During the COVID-19 lockdown period, for assisting public on fever, cold, cough & respiratory Problems										
	a unique helpline Number 14410 called "Apthamitra" has been started by Government of Karnataka. 210 lines										
	have been reserved for receiving calls of COVID-19.										
04	To know the Result of the Covid test using SRF ID, please followthe link-										
	https://www.covidwar.karnataka.gov.in/service1										

Appeal to Public: Any individual who has been in personal contact with COVID-19 infected person must remain in Home Isolation irrespective of having any symptoms or not. Also, should self-notify if symptomatic to nearest Government Hospital or free call "Aptamitra" Helpline 14410. Follow COVID appropriate behavior such as maintain personal hygiene, wear mask covering both nose and mouth, use tissue paper/handkerchief while coughing or sneezing, frequently wash hands with soap and water or use hand sanitizer, maintain social distance and avoid attending mass social gatherings etc.,

Help us to Help you ←------Stay Home, Be Safe
Let us fight COVID-19 together

All the Guidelines and Advisories are available at State Health and Family Welfare Department Website:

https://karunadu.karnataka.gov.in/hfw/kannada/Pages/covid-19.aspx

Govt. of Karnataka Official COVID-19 Information Website:

http://covid19.karnataka.gov.in

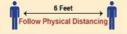
Date: 17-01-2023

COVID-19 Vaccination Program Information:

								The second second	Marie Control			accinati			445-01100M						
	200 70	7855	100000000000000000000000000000000000000	: WS W6	Cı	ımulat	ive till				(Source		t wise co	overage i	n CoWI	N Portal)			2000000000	Will St	
	District	Achievem	ent Health C	are Worker	Achieven	ent Front Li	ine Worker		ent of 12-14 ears		ars		nt or 10-44 ars	Achievement	of 45+ years	Achievement of 18+ years	Achievement of 60+ years		Total Ad	chievement	
.No.		1st Dose	2nd Dose	Precaution Dose	1st Dose	2nd Dose	Precaution Dose	1st Dose	2nd Dose	1st Dose	2nd Dose	1st Dose	2nd Dose	1st Dose	2nd Dose	Precaution Dose	Precaution Dose	1st Dose	2nd Dose	Precaution Dose	Total Doses Administered
1	BBMP	210411	207217	97616	382029	373596	142270	297312	254201	361357	354556	5755872	5662886	2677620	2643242	751924	395973	9684601	9495698	1387783	20568082
2	Belagavi	44526	44844	38065	69152	69207	55770	188091	177662	232781	227551	2092933	2141319	1438587	1477666	354526	287718	4066070	4138249	736079	8940398
3	Mysore	40375	40872	26583	36040	36577	21357	109409	108266	135333	134849	1388851	1407054	1035426	1055090	452479	208435	2745434	2782708	708854	6236996
4	Bellary	22180	22584	19871	21522	21518	14444	126598	119997	157171	151418	1304635	1324384	749115	770183	361321	137947	2381221	2410084	533583	5324888
5	Tumkur	22970	23062	19797	20663	21941	14420	90168	81739	100655	96844	1077312	1077526	914863	927699	167921	111012	2226631	2228811	313150	4768592
6	Kalaburgi	23724	24003	13857	25976	26071	17138	120383	105082	151089	129091	1159329	1183318	658543	685723	115767	73702	2139044	2153288	220464	4512796
7	Vijayapura	16706	16989	12439	27565	27573	23827	100525	98473	118089	106921	1036458	1015596	640326	645018	233199	122473	1939669	1910570	391938	4242177
ĸ	Dakshina Kannada	50264	48852	29932	14149	14561	12174	71764	67971	96006	95077	946239	954824	707626	712553	100921	87036	1886048	1893838	230063	4009949
9	Dharwad	22160	22252	19635	18317	18847	19953	74375	64792	84026	79557	902742	907035	567499	582456	173937	92533	1669119	1674939	306058	3650116
10	Hassan	17500	17787	14057	18294	18898	13675	51464	49004	60605	58089	734220	741415	610304	623268	218711	183915	1492387	1508461	430358	3431206
11	Mandya	15343	15590	13938	14441	15037	13522	54427	51484	60344	59908	691519	715184	633267	653021	216327	181072	1469341	1510224	424859	3404424
12	Bagalkot	18111	18316	13459	26215	26178	13607	81910	71988	93031	88450	840985	835780	538093	543640	103008	86912	1598345	1584352	216986	3399683
13	Raichur	14963	15291	13277	11493	11942	12096	86775	82066	82595	81068	873950	881286	465353	475135	184404	75690	1535129	1546788	285467	3367384
14	Bangalore Urban	35048	34240	20750	28904	30700	28811	56462	50752	62315	61381	949799	928065	388577	377256	206805	64942	1521105	1482394	321308	3324807
15	Chitradurga	13632	14281	14837	30000	29674	33065	60740	54835	75406	73272	700851	706657	541151	549366	143556	131696	1421780	1428085	323154	3173019
16	Shimoga	23171	22797	13676	18196	18047	9206	58274	49861	72261	69938	735780	729686	555588	562494	127240	74125	1463270	1452823	224247	3140340
17	Davanagere	15957	15941	11693	15942	16324	8337	54102	53396	79808	79121	697306	705280	519596	532537	191832	102186	1382711	1402599	314048	3099358
18	Bidar	13603	13864	11402	22583	22947	16768	73134	67095	87229	84849	739539	763865	487435	510215	95312	77200	1423523	1462835	200682	3087040
19	Kolar	14829	15155	13673	17451	18118	19129	55059	51969	76039	72651	721542	749709	452157	470833	189183	128916	1337077	1378435	350901	3066413
20	Haveri	9738	9896	8655	9052	9503	8387	59515	59135	76737	73328	727719	729946	460312	471124	111672	75567	1343073	1352932	204281	2900286
21	Koppal	10231	10362	11053	12268	12634	12470	67181	66478	84049	82472	626415	620494	355362	366385	198549	88305	1155506	1158825	310377	2624708
72	Uttar Kannada	15452	15546	13320	11067	11391	9312	44645	44058	57304	56262	575178	578169	472849	482315	126941	95033	1176495	1187741	244606	2608842
23	Udupi	24295	24328	18855	7315	7576	6851	35901	35876	49361	48958	510602	506822	463459	463229	133136	144586	1090933	1086789	303428	2481150
24	Chikkaballapur	9716	9917	8899	10768	11064	8797	44788	43144	59063	58221	546719	546238	417616	425195	176667	92187	1088670	1093779	286550	2468999
25	Yadgir	6254	6430	6409	17768	17807	12717	63198	52338	63322	58141	529600	547733	290150	306056	178622	59248	970292	988505	256996	2215793
26	Ramanagara	9262	9591	9085	12907	13416	13427	34080	31281	40083	38813	450395	462661	357874	365597	129765	119647	904601	921359	271924	2097884
27	Bangalore Rural	11353	11615	9608	17598	18579	15771	39917	37789	41382	40046	512859	552106	297303	297674	135059	50553	920412	957809	210991	2089212
28	Chikamagalur	10132	10313	8329	7874	8245	4875	33889	33572	42414	42182	423041	435055	379071	383940	122343	74724	896421	913307	210271	2019999
29	Gadag	10369	10521	9153	8980	9231	7017	41930	38755	59184	57720	487391	480140	313446	317528	80198	61607	921300	913895	157975	1993170
30	Chamarajanagar	7991	8109	7072	7016	7221	6398	30428	28833	32327	31756	427947	419782	351590	357629	110242	92098	857299	853330	215810	1926439
31	Kodagu	6341	6354	5757	4802	4893	4363	18509	18332	24319	23409	221010	229074	180313	182701	62163	41066	455294	464763	113349	1033406
	Total	766607	766919	534752	946347	949316	599954	2324953	2150224	2815685	2715899	29388738	29539089	18920471	19216768	5953730	3618104	55162801	55338215	10706540	121207556







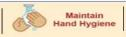




	Districtwise Abstract of COVID-19													
SI. No	District Name	Today's Positives	Total Positives	Today's Discharges	Total Discharges	Total Active Cases	Today's Reported Covid Deaths	Total Covid Deaths	Death due to Non-Covid reasons					
1	Bagalakote	0	41209	0	40840	0	0	369	0					
2	Ballari	0	117394	0	115605	0	0	1787	2					
3	Belagavi	0	101831	1	100820	3	0	1006	2					
4	Bengaluru Rural	0	80377	0	79463	2	0	912	0					
5	Bengaluru urban	17	1877191	27	1860124	76	0	16990	1					
6	Bidar	0	30055	0	29631	0	0	420	4					
7	Chamarajanagara	0	44380	0	43841	0	0	528	11					
8	Chikkaballapura	0	56173	0	55710	0	0	462	1					
9	Chikkamagaluru	0	58083	0	57676	0	0	407	0					
10	Chitradurga	0	46601	0	46359	0	0	242	0					
11	Dakshina Kannada	0	137194	0	135332	0	0	1852	10					
12	Davanagere	0	58178	0	57547	3	0	628	0					
13	Dharwada	0	86393	0	84976	1	0	1409	7					
14	Gadag	0	30698	0	30357	2	0	339	0					
15	Hassana	0	145828	0	144517	0	0	1309	2					
16	Haveri	0	27228	0	26552	2	0	674	0					
17	Kalaburagi	0	77653	0	76762	0	0	891	0					
18	Kodagu	0	50865	2	50509	1	0	354	1					
19	Kolara	0	64209	2	63540	2	0	667	0					
20	Koppala	0	41589	1	41043	1	1	545	0					
21	Mandya	0	102452	0	101739	1	0	712	0					
22	Mysuru	0	233990	1	231416	1	0	2573	0					
23	Raichuru	0	46324	0	45955	0	0	369	0					
24	Ramanagara	0	31324	1	30975	0	0	349	0					
25	Shivamogga	0	84667	1	83513	8	0	1145	1					
26	Tumakuru	0	160876	0	159653	0	0	1223	0					
27	Udupi	0	96456	0	95906	0	0	550	0					
28	Uttara Kannada	0	72042	0	71223	0	0	819	0					
29	Vijayapura	0	41232	0	40710	0	0	522	0					
30	Yadagiri	0	30025	0	29814	0	0	211	0					
31	Others*	0	36	0	33	0	0	3	0					
	Total	17	4072553	36	4032141	103	1	40267	42					










Annexure – I

	Today's Discharges										
Sl.No	District Name	Total	Patient Number*								
1	Bagalakote	0	0								
2	Ballari	0	0								
3	Belagavi	1	4128823								
4	Bengaluru Rural	0	0								
5	Bengaluru Urban	27	4128816 4128797 4128805 4128821 4128827 4128830 4128833 4128834 4128837 4128838 4128842 4128843 4128844 4128845 4128847 4128848 4128850 4128852 4128820 4128859 4128860 4128903 4128921 4128922 4128769 4128869 4128930								
6	Bidar	0	0								
7	Chamarajanagara	0	0								
8	Chikkaballapura	0	0								
9	Chikkamagaluru	0	0								
10	Chitradurga	0	0								
11	DakshinaKannada	0	0								
12	Davanagere	0	0								
13	Dharwada	0	0								
14	Gadag	0	0								
15	Hassana	0	0								
16	Haveri	0	0								
17	Kalaburagi	0	0								
18	Kodagu	2	4128760 4128761								
19	Kolara	2	4128865 4128866								
20	Koppala	1	4128854								
21	Mandya	0	0								
22	Mysuru	1	4128835								
23	Raichuru	0	0								
24	Ramanagara	1	4128841								
25	Shivamogga	1	4128801								
26	Tumakuru	0	0								
27	Udupi	0	0								
28	Uttara Kannada	0	0								
29	Vijayapura	0	0								
30	Yadagiri	0	0								
	Total	36									

^{*} Patient numbers are State P Code



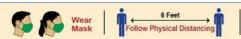






Annexure – 2

	Today's Reported COVID-19 Deaths: 01													
SI. No	District Sex				Descri ption	Symptoms	Co- Morbidities	DOA	DOD	Place of Death				
1.	Koppala	4128917	65	Female	SARI	Cough, Breathlessness	ТВ	13-01-2023	15-01-2023	Designated Hospital				



Date: 17-01-2023



